Chapter 4 WIRELESS LAN

Distributed Computing Group

Mobile Computing Summer 2002 Overview

- Design goals
- Characteristics
- IEEE 802.11
 - Architecture
 - Protocol
 - PHY
 - MAC
 - Roaming
 - Security
 - a, b, d, etc.
- Short intermezzo on Cyclic Redundancy codes



Distributed Computing Group MOBILE COMPUTING R. Wattenhofer

4/2

Design goals

- Global, seamless operation
- Low power consumption for battery use
- No special permissions or licenses required
- Robust transmission technology
- Simplified spontaneous cooperation at meetings
- Easy to use for everyone, simple management
- Interoperable with wired networks
- Security (no one should be able to read my data), privacy (no one should be able to collect user profiles), safety (low radiation)
- Transparency concerning applications and higher layer protocols, but also location awareness if necessary

Characteristics

- + Very flexible (economical to scale)
- + Ad-hoc networks without planning possible
- (Almost) no wiring difficulties (e.g. historic buildings, firewalls)
- More robust against disasters or users pulling a plug
- Low bandwidth compared to wired networks (10 vs. 100[0] Mbit/s)
- Many proprietary solutions, especially for higher bit-rates, standards take their time
- Products have to follow many national restrictions if working wireless, it takes a long time to establish global solutions (IMT-2000)
- Security
- Economy





Infrared vs. Radio transmission

- Infrared
- uses IR diodes, diffuse light, multiple reflections (walls, furniture etc.)
- + simple, cheap, available in many mobile devices
- + no licenses needed
- + simple shielding possible
- interference by sunlight, heat sources etc.
- many things shield or absorb IR light
- low bandwidth
- Example: IrDA (Infrared Data Association) interface available everywhere

- Radio
- typically using the license free ISM band at 2.4 GHz
- + experience from wireless WAN and mobile phones can be used
- + coverage of larger areas possible (radio can penetrate walls, furniture etc.)
- very limited license free frequency bands
- shielding more difficult, interference with other electrical devices
- Examples: HIPERLAN, Bluetooth

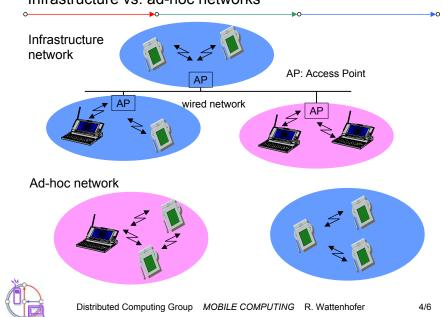


Distributed Computing Group MOBILE COMPUTING R. Wattenhofer

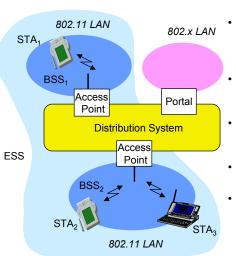
4/5

4/7

Infrastructure vs. ad-hoc networks

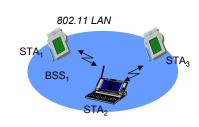


802.11 – Architecture of an infrastructure network

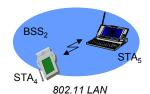


- Station (STA)
 - terminal with access mechanisms to the wireless medium and radio contact to the access point
- Basic Service Set (BSS)
 - group of stations using the same radio frequency
- Access Point
 - station integrated into the wireless LAN and the distribution system
- Portal
 - bridge to other (wired) networks
- Distribution System
 - interconnection network to form one logical network (EES: Extended Service Set) based on several BSS

802.11 – Architecture of an ad-hoc network

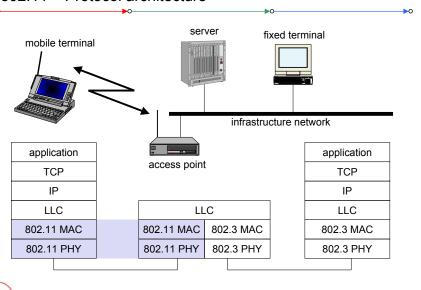


- Direct communication within a limited range
 - Station (STA):
 terminal with access mechanisms
 to the wireless medium
 - Basic Service Set (BSS): group of stations using the same radio frequency
- You may use SDM or FDM to establish several BSS.





802.11 - Protocol architecture

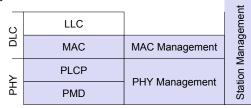


Distributed Computing Group MOBILE COMPUTING R. Wattenhofer

802.11 - The lower layers in detail

- PMD (Physical Medium Dependent)
 - modulation, coding
- PLCP (Physical Layer Convergence Protocol)
 - clear channel assessment signal (carrier sense)
- PHY Management
 - channel selection, PHY-MIB
- Station Management
 - coordination of all management functions

- MAC
 - access mechanisms
 - fragmentation
 - encryption
- MAC Management
 - Synchronization
 - roaming
 - power management
 - MIB (management information base)





Distributed Computing Group MOBILE COMPUTING R. Wattenhofer

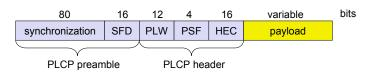
4/10

802.11 - Physical layer

- 3 versions: 2 radio (2.4 GHz), 1 IR:
- FHSS (Frequency Hopping Spread Spectrum)
 - spreading, despreading, signal strength, 1 Mbit/s
 - at least 2.5 frequency hops/s, two-level GFSK modulation
- DSSS (Direct Sequence Spread Spectrum)
 - DBPSK modulation for 1 Mbit/s (Differential Binary Phase Shift Keying),
 DQPSK for 2 Mbit/s (Differential Quadrature PSK)
 - preamble and header of a frame is always transmitted with 1 Mbit/s, rest of transmission 2 (or optionally 1) Mbit/s
 - chipping sequence: Barker code (+ + + + + + - -)
 - max. radiated power 1 W (USA), 100 mW (EU), min. 1mW
- Infrared
 - 850-950 nm, diffuse light, 10 m range
 - carrier detection, energy detection, synchronization

FHSS PHY packet format

- Synchronization
 - synch with 010101... pattern
- SFD (Start Frame Delimiter)
 - 0000110010111101 start pattern
- PLW (PLCP_PDU Length Word)
 - length of payload incl. 32 bit CRC of payload, PLW < 4096
- PSF (PLCP Signaling Field)
 - data rate of payload (1 or 2 Mbit/s)
- HEC (Header Error Check)
 - CRC with $x^{16}+x^{12}+x^{5}+1$

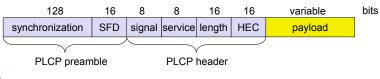




4/11

DSSS PHY packet format

- Synchronization
 - synch., gain setting, energy detection, frequency offset compensation
- SFD (Start Frame Delimiter)
 - 1111001110100000
- Signal
 - data rate of the payload (0x0A: 1 Mbit/s DBPSK; 0x14: 2 Mbit/s DQPSK)
- Service (future use, 00: 802.11 compliant)
- Length (length of the payload)
- HEC (Header Error Check)
 - protection of signal, service and length, x¹⁶+x¹²+x⁵+1





Distributed Computing Group MOBILE COMPUTING R. Wattenhofer

4/13

Cyclic Redundancy Code (CRC): Division

- Generator polynome $G(x) = x^{16} + x^{12} + x^5 + 1$
- Let the whole header be polynome T(x) (order < 48)
- Idea: fill HEC (CRC) field such that $T(x) \mod G(x) = 0$.
- How to divide with polynomes? Example with G(x) = x²+1 (=101) 11101100 / 101 = 110110, Remainder 10 100 011 111 100 010
- Idea: Fill CRC with remainder when dividing T(x) with HEC=00...0 by G(x). Then calculating and testing CRC is the same operation.

Cyclic Redundancy Code (CRC): Ring

- Polynomes with binary coefficients $b_k x^k + b_{k-1} x^{k-1} + ... + b_0 x^0$
- Order of polynome: max i with b_i ≠ 0
- Binary coefficients b_i (0 or 1) form a field with operations "+" (XOR) and "·" (AND).
- The polynomes form a ring R with operations "+" and "·":
 (R,+) is an abelian group, (R, ·) is an associative set,
 and the distributive law does hold, that is, a·(b+c) = a·b+a·c
 respectively (b+c)·a = b·a+c·a with a,b,c ∈ R.

• Example:
$$(x^3+1)\cdot(x^4+x+1)$$
 1001·10011
= $x^3\cdot(x^4+x+1) + 1\cdot(x^4+x+1)$ = 10011
= $(x^7+x^4+x^3) + (x^4+x+1)$ + 10011000
= x^7+x^3+x+1 = 10001011

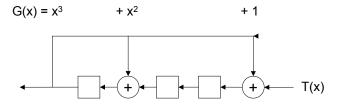


Distributed Computing Group MOBILE COMPUTING R. Wattenhofer

4/14

Cyclic Redundancy Code (CRC): Division in Hardware

- Use cyclic shift register r registers, where r is the order of G(x)
- Example



Finally the remainder of the division is in the registers



Cyclic Redundancy Code (CRC): How to chose G(x)?

- Generator polynome $G(x) = x^{16} + x^{12} + x^5 + 1$
- Why does G(x) have this complicated form?
- Let E(x) be the transmission errors, that is T(x) = M(x) + E(x)
- $T(x) \mod G(x) = (M(x) + E(x)) \mod G(x)$ = $M(x) \mod G(x) + E(x) \mod G(x)$
- Since M(x) mod G(x) = 0 we can detect all transmission errors as long as E(x) is not divisible by G(x) without remainder
- One can show that G(x) of order r can detect
 - all single bit errors as long as G(x) has 2 or more coefficients
 - all bursty errors (burst of length k is k-bit long 1xxxx1 string) with $k \le r$ (note: needs G(x) to include the term 1)
 - Any error with probability 2-r



Distributed Computing Group MOBILE COMPUTING R. Wattenhofer

4/17

4/19

MAC layer: DFWMAC

Traffic services

- Asynchronous Data Service (mandatory)
 - · exchange of data packets based on "best-effort"
 - · support of broadcast and multicast
- Time-Bounded Service (optional)
 - · implemented using PCF (Point Coordination Function)

· Access methods

- DFWMAC-DCF CSMA/CA (mandatory)
 - · collision avoidance via binary exponential back-off mechanism
 - · minimum distance between consecutive packets
 - · ACK packet for acknowledgements (not used for broadcasts)
- DFWMAC-DCF w/ RTS/CTS (optional)

medium busy

direct access if medium is free ≥ DIFS

based on CCA, Clear Channel Assessment)

(collision avoidance, multiple of slot-time)

of the station, the back-off timer stops (fairness)

- · avoids hidden terminal problem
- DFWMAC-PCF (optional)
 - · access point polls terminals according to a list



CSMA/CA

DIFS

type)

Distributed Computing Group MOBILE COMPUTING R. Wattenhofer

DIFS

station ready to send starts sensing the medium (Carrier Sense)

if the medium is free for the duration of an Inter-Frame Space

(IFS), the station can start sending (IFS depends on service

 if the medium is busy, the station has to wait for a free IFS, then the station must additionally wait a random back-off time

if another station occupies the medium during the back-off time

4/18

contention window (randomized back-off

mechanism)

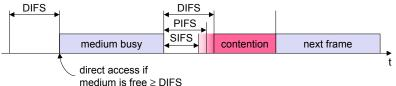
next frame

slot time

MAC layer



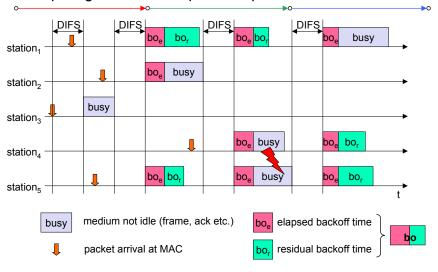
- no guaranteed, hard priorities
- · SIFS (Short Inter Frame Spacing)
 - highest priority, for ACK, CTS, polling response
- PIFS (PCF IFS)
 - medium priority, for time-bounded service using PCF
- DIFS (DCF, Distributed Coordination Function IFS)
 - lowest priority, for asynchronous data service





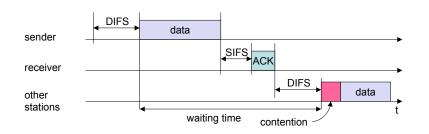


Competing stations - simple example





- Sending unicast packets
 - station has to wait for DIFS before sending data
 - receivers acknowledge at once (after waiting for SIFS) if the packet was received correctly (CRC)
 - automatic retransmission of data packets in case of transmission errors





4/21

4/23

Distributed Computing Group MOBILE COMPUTING R. Wattenhofer

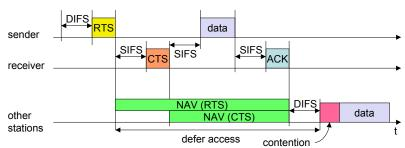
4/22

DFWMAC

station can send RTS with reservation parameter after waiting for DIFS (reservation determines amount of time the data packet needs the medium)

Distributed Computing Group MOBILE COMPUTING R. Wattenhofer

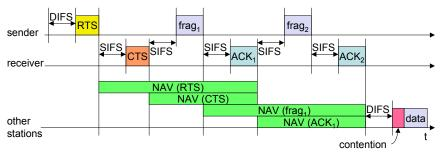
- acknowledgement via CTS after SIFS by receiver (if ready to receive)
- sender can now send data at once, acknowledgement via ACK
- other stations store medium reservations distributed via RTS and CTS





Fragmentation

- If packet gets too long transmission error probability grows
- · A simple back of the envelope calculation determines the optimal fragment size



Fragmentation: What fragment size is optimal?

- · Total data size: D bits
- · Overhead per packet (header): h bits
- · Overhead between two packets (acknowledgement): a "bits"
- We want f fragments, then each fragment has k = D/f + h data + header bits
- Channel has bit error probability q = 1-p
- Probability to transmit a packet of k bits correctly: P := p^k
- Expected number of transmissions until packet is success: 1/P
- Expected total cost for all D bits: f-(k/P+a)
- Goal: Find a k > h that minimizes the expected cost



Distributed Computing Group MOBILE COMPUTING R. Wattenhofer

4/25

Fragmentation: What fragment size is optimal?

- For the sake of a simplified analysis we assume a = O(h)
- If we further assume that a header can be transmitted with constant probability c, that is, ph = c.
- We choose k = 2h; Then clearly D = f·h, and therefore expected cost

$$f \cdot \left(\frac{k}{P} + a\right) = \frac{D}{h} \left(\frac{2h}{p^{2h}} + O(h)\right) = O\left(\frac{D}{p^{h^2}}\right) = O\left(\frac{D}{c^2}\right) = O(D).$$

 If already a header cannot be transmitted with high enough probability, then you might keep the message very small, for example k = h + 1/q

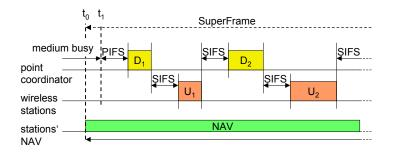


Distributed Computing Group MOBILE COMPUTING R. Wattenhofer

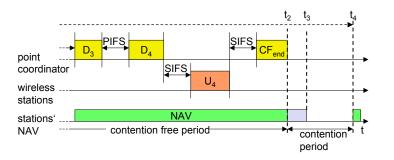
4/26

DFWMAC-PCF

An access point can poll stations




DFWMAC-PCF 2







Frame format



version, type, fragmentation, security, two DS-bits, ...

- Type
 - control frame, management frame, data frame
- · Sequence control
 - important against duplicated frames due to lost ACKs
- Addresses
 - receiver, transmitter (physical), BSS identifier, sender (logical)
- Miscellaneous
 - sending time, checksum, frame control, data



Distributed Computing Group MOBILE COMPUTING R. Wattenhofer

4/29

MAC address format

scenario	to DS	from DS	address 1	address 2	address 3	address 4
ad-hoc network	0	0	DA	SA	BSSID	-
infrastructure network, from AP	0	1	DA	BSSID	SA	-
infrastructure network, to AP	1	0	BSSID	SA	DA	-
infrastructure network, within DS	1	1	RA	TA	DA	SA

DS: Distribution System

AP: Access Point

DA: Destination Address

SA: Source Address

BSSID: Basic Service Set Identifier

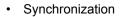
RA: Receiver Address
TA: Transmitter Address



Distributed Computing Group MOBILE COMPUTING R. Wattenhofer

4/30

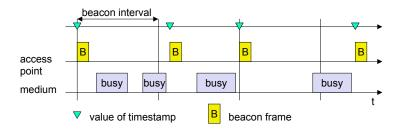
MAC management



- try to find a LAN, try to stay within a LAN
- timer etc.
- Power management
 - sleep-mode without missing a message
 - periodic sleep, frame buffering, traffic measurements
- · Association/Reassociation
 - integration into a LAN
 - roaming, i.e. change networks by changing access points
 - scanning, i.e. active search for a network
- MIB Management Information Base
 - managing, read, write

Synchronization

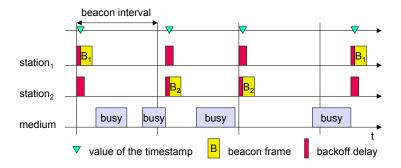
• In an infrastructure network, the access point can send a beacon





Synchronization

• In an ad-hoc network, the beacon has to be sent by any station





Distributed Computing Group MOBILE COMPUTING R. Wattenhofer

4/33

Power management

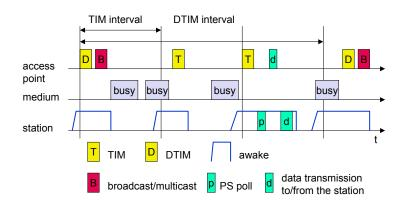
- Idea: if not needed turn off the transceiver
- · States of a station: sleep and awake
- Timing Synchronization Function (TSF)
 - stations wake up at the same time
- Infrastructure
 - Traffic Indication Map (TIM)
 - · list of unicast receivers transmitted by AP
 - Delivery Traffic Indication Map (DTIM)
 - · list of broadcast/multicast receivers transmitted by AP
- Ad-hoc
 - Ad-hoc Traffic Indication Map (ATIM)
 - · announcement of receivers by stations buffering frames
 - · more complicated no central AP
 - · collision of ATIMs possible (scalability?)



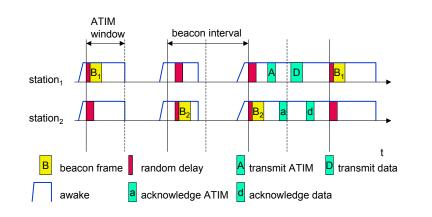
Distributed Computing Group MOBILE COMPUTING R. Wattenhofer

4/34

Power saving with wake-up patterns (infrastructure)



Power saving with wake-up patterns (ad-hoc)





Roaming

- No or bad connection? Then perform:
- Scanning
 - scan the environment, i.e., listen into the medium for beacon signals or send probes into the medium and wait for an answer
- Association Request
 - station sends a request to one or several AP(s)
- Association Response
 - success: AP has answered, station can now participate
 - failure: continue scanning
- · AP accepts association request
 - signal the new station to the distribution system
 - the distribution system updates its data base (i.e., location information)
 - typically, the distribution system now informs the old AP so it can release resources



Distributed Computing Group MOBILE COMPUTING R. Wattenhofer

4/37

4/39

802.11 Security Today

- · Existing security consists of two subsystems:
 - Wired Equivalent Privacy (WEP): A data encapsulation technique.
 - Shared Key Authentication: An authentication algorithm

Goals:

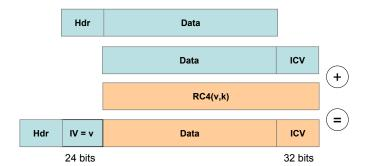
- Create the privacy achieved by a wired network
- Simulate physical access control by denying access to unauthenticated stations



Distributed Computing Group MOBILE COMPUTING R. Wattenhofer

4/38

WEP Encapsulation





WEP protocol

- The sender and receiver share a secret key k
- Sender, in order to transmit a message:
 - Compute a CRC-32 checksum ICV, and attach it to the message
 - Pick a per-packet key IV v, and generate a keystream RC4(v,k)
 - Attention: WEP Allows v to be re-used with any packet
 - Encrypt data and attached ICV by XORing it with RC4(v,k)
 - Transmit header, IV v, and encrypted data/ICV

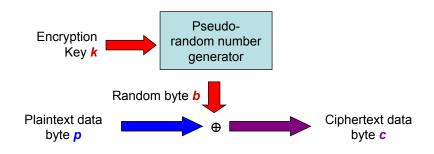
Receiver:

- Use received IV v and shared k to calculate keystream RC4(v,k)
- Decrypt data and ICV by XORing it with RC4(v,k)
- Check whether ICV is a valid CRC-32 checksum



Vernam Ciphers

The WEP encryption algorithm RC4 is a Vernam Cipher:



Decryption works the same way: $p = c \oplus b$



Distributed Computing Group MOBILE COMPUTING R. Wattenhofer

4/41

4/43

Properties of Vernam Ciphers

Thought experiment: what happens when p_1 and p_2 are encrypted under the same "random" byte b?

$$c_1 = p_1 \oplus b$$

$$c_2 = p_2 \oplus b$$

Then:

$$c_1 \oplus c_2 = (\mathbf{p}_1 \oplus \mathbf{b}) \oplus (\mathbf{p}_2 \oplus \mathbf{b}) = \mathbf{p}_1 \oplus \mathbf{p}_2$$

Conclusion: it is a bad idea to encrypt any two bytes of data using the same byte output by a Vernam Cipher PRNG.



Distributed Computing Group MOBILE COMPUTING R. Wattenhofer

4/42

How to read WEP encrypted traffic



- By the Birthday Paradox, probability P_n two packets will share same IV after n packets is $P_2 = 1/2^{24}$ after two frames and $P_n = P_{n-1} + (n-1)(1-P_{n-1})/2^{24}$ for n > 2.
- 50% chance of a collision exists already after 4823 packets.
- Pattern recognition can disentangle the XOR'd recovered plaintext.
- Recovered ICV can tell you when you've disentangled plaintext correctly (or help to recover the plaintext in the first place).
- Once you know a single RC4, you can inject your own packets

How to read WEP encrypted traffic

- Ways to accelerate the process:
- Send spam into the network, then you already know the plaintext.
- Get the victim to send e-mail to you, the AP creates the plaintext, just for you.
- · For a given AP, everybody uses the same secret key k
- Very bad: Many 802.11 cards reset their IV (=v) counter to 0 every time they are activated, and simply increment it for each packet they transmit. In this case a spy knows the RC(v,k) for low v values in short time.
- Naturally a spy would use a decryption dictionary to store the already found RC4(v,k)... needs at most 2²⁴·1500 bytes = 24GBytes



Traffic Modification

Thought experiment: how hard is it to change a genuine packet's data, so ICV won't detect the change?

Represent an n-bit plaintext as an n-th degree binomial polynomial:

$$p = b_n x^n + b_{n-1} x^{n-1} + \dots + b_0 x^0$$

Then the plaintext with ICV can be represented as:

$$px^{32} + ICV(p) = b_n x^{n+32} + b_{n-1} x^{n+31} + ... + b_0 x^{32} + ICV(p)$$

If the n+32 bit RC4 key stream used to encrypt the body is represented by the $n+32^{nd}$ degree polynomial r, then the encrypted message body is

$$px^{32} + ICV(p) + r$$



Distributed Computing Group MOBILE COMPUTING R. Wattenhofer

4/45

Traffic Modification 2

But the ICV is linear, meaning for any polynomials *p* and *q*

$$ICV(p+q) = ICV(p) + ICV(q)$$

This means that if q is an arbitrary nth degree polynomial, i.e., an arbitrary change in the underlying message data:

$$(p+q)x^{32} + ICV(p+q) + r = px^{32} + qx^{32} + ICV(p) + ICV(q) + r$$
$$= ((px^{32} + ICV(p)) + r) + (qx^{32} + ICV(q))$$

Conclusion: Anyone can alter an WEP encapsulated packet in arbitrary ways without detection, and without knowing RC4(v,k)



Distributed Computing Group MOBILE COMPUTING R. Wattenhofer

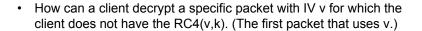
4/46

WEP Authentication



- Protocol:
 - Access point sends a challenge string to client
 - Client WEP-encrypts challenge, and sends result back to AP
 - If the challenge is encrypted correctly, AP accepts the client
- Client can spoof protocol the same way as injecting a message.
- All a client needs is a valid RC4(v,k), for some v.

WEB Message decryption revisited



- Idea: Use the access point (who knows k)
- Spoofing protocol (one of many possibilities):
 - Join the network (authentication spoofing)
 - Send a handcrafted message "encrypted" with key v to a destination you control, for example a node outside the wireless LAN.
 - The AP will "decrypt" the message for you, and forward it to your destination. When you XOR the "encrypted" with the "decrypted" message, you get the RC(v,k) for the v you wanted.
- There are some tedious details but there are also other protocols



WEP lessons

- · What could one do to improve WEP:
 - Use long IV's that are used only once in the lifetime of a shared key k
 - Use a strong message authentication code (instead of a CRC code), that does depend on the key and the IV.
- What you should do:
- Don't trust WEP. Don't trust it more than sending plain messages over an Ethernet. However, WEP is usually seen as a good first deterrent against so-called "war drivers."
- · Put the wireless network outside your firewall
- · There are new proprietary security solutions such as LEAP.
- Use other security mechanisms such as VPN, IPSec, ssh



Distributed Computing Group MOBILE COMPUTING R. Wattenhofer

4/49

Future developments

- IEEE 802.11a
 - compatible MAC, but now 5 GHz band
 - transmission rates up to 20 Mbit/s
 - close cooperation with BRAN (ETSI Broadband Radio Access Network)
- IEEE 802.11b
 - higher data rates at 2.4 GHz
 - proprietary solutions offer 11 Mbit/s
- IEEE WPAN (Wireless Personal Area Networks)
 - market potential
 - compatibility
 - low cost/power, small form factor
 - technical/economic feasibility
 - Example: Bluetooth



Distributed Computing Group MOBILE COMPUTING R. Wattenhofer

4/50